

Q3 HIGHLIGHTS



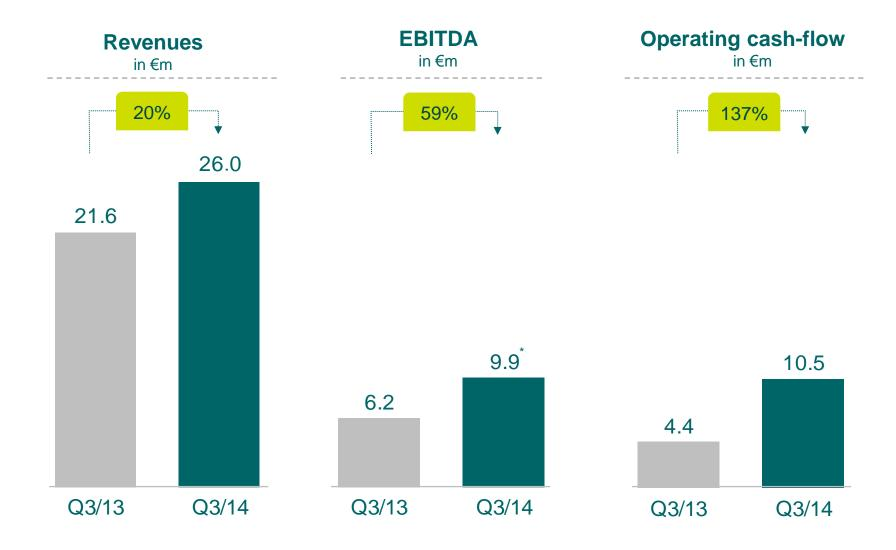
REVENUE GROWTH 20% YOY; EBITDA GROWTH 59% YOY FY EBITDA INCL. KUNUNU-EARN-OUT EXPECTED AT €28-29M

STRONGEST QUARTERLY MEMBER GROWTH SINCE IPO

E-RECRUITING BUSINESS GROWING 42%

NEW POSITIONING = NEW PRODUCTS

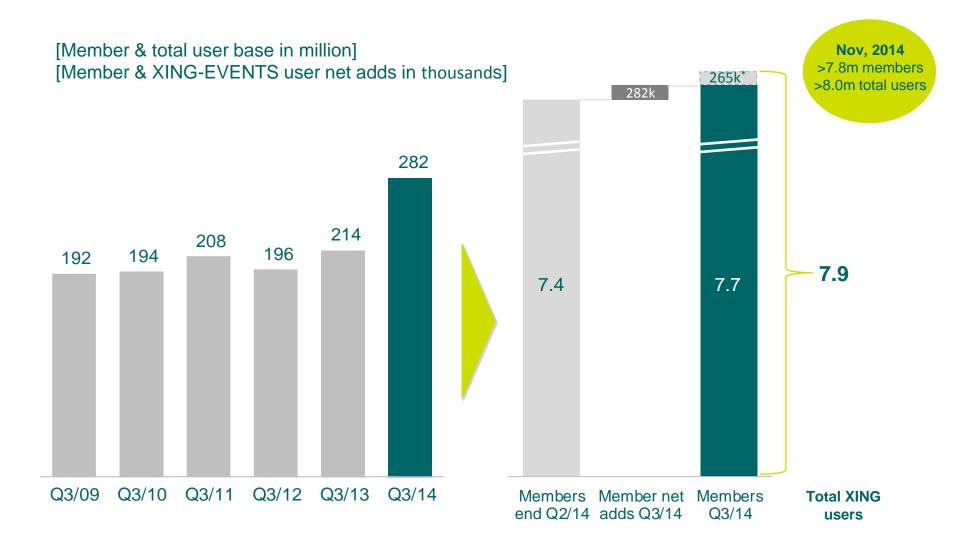
Q3 TOP-LINE GROWTH 20%; EBITDA GROWTH 59%





STRONGEST QUARTERLY MEMBER GROWTH SINCE IPO: 282,000







E-RECRUITING WITH ACCELERATING GROWTH RATES: Q3/14: 42% VS. Q3/13: 17%



Key drivers

- Strong XTM growth: 1,900 B2B customers (+850 since Q3/13)
- Strong EBP growth
- Solid double digit growth in classical job ad business



E-Recruiting revenue [€m]





NEW POSITIOING = NEW PRODUCTS

"For a better working life"



"Enable professionals to grow"

Digitalisation

Shortage of skilled workforce

Change in values & Generation Y



XING offers product solutions for modern working life



XING offers the biggest talent pool in D-A-CH



XING offers transparency, choice and opportunities

- Launch of XING JOBS MARKETPLACE
- Launch of XING PROJOBS
- Launch of XING EVENT MARKETPLACE

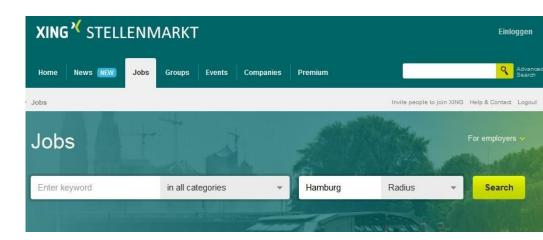


LAUNCH OF "XING JOBS MARKETPLACE" HELPING OUR MEMBERS TO FIND THE RIGHT JOB



Key facts

- Strong focus on user needs
- Find the job that suits your living conditions & values
- 300 different job & city pages
- Non-XING members can discover jobs
- https://www.xing.com/stellenmarkt



What attributes should your next employer have?



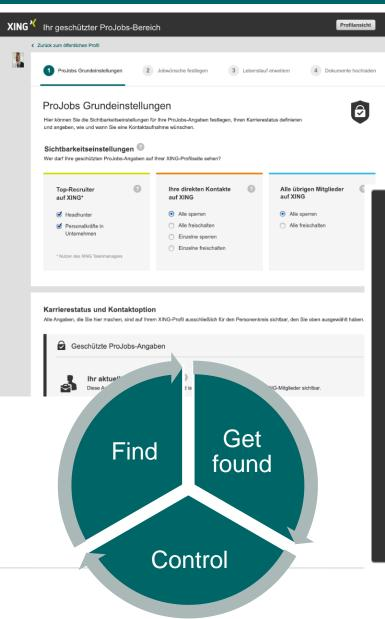
Popular employers with vacancies in Hamburg

- rated by employees



LAUNCH OF XING "PROJOBS" FOR ACTIVE JOBSEEKERS (LAUNCHED OCT 2014)





Wer darf Ihre ProJobs-Angaben sehen? Top-Recruiter im XING-Netzwerk* Alle freigeschaltet Ihr XING-Netzwerk (direkte Kontakte) 67 Kontakte freigeschaltet Weitere XING-Mitglieder (Nicht-Kontakte) Alle gesperrt Bearbeiten

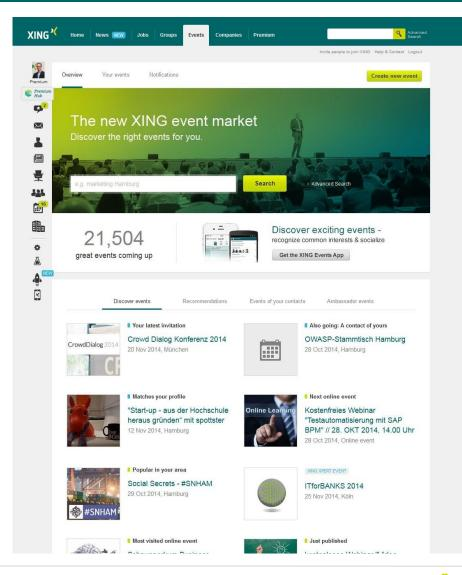
- New add-on Premium service
- Being more visible for >3,000 top recruiters
- Much more detailed and more relevant job offers due to additional profile information
- Full control: discover jobs in a discrete way
- Price: €24.95-€39.95 (incl.
 Premium-membership)
 (3, 6, 12 or 24 months)



LAUNCH OF XING EVENTS-MARKETPLACE



- 400 professional events per day
- Discover events that...
 - help me improve my skills
 - help meeting interesting people
 (learn, exchange knowledge etc.)
 - my contacts are going to as well (people2meet)
- Accessible also for nonmembers
- Mobile







Q3 FIGURES

Q3 FINANCIAL HIGHLIGHTS



ACCELERATING MEMBER GROWTH REINFORCING MARKET LEADER POSITION

CONTINUING ACCELERATION OF REVENUE GROWTH DRIVEN BY PREMIUM CLUB AND E-RECRUITING

EBITDA INCL. KUNUNU-EARN-OUT: €9.1m

FY EBITDA INCL. KUNUNU-EARN-OUT EXPECTED AT €28-29M

OVERALL, FINANCIALS WELL ON TRACK

	Q3/14	Q2/14	Q3/14 vs. Q2/14	Q3/13	Q3/14 vs. Q3/13
	Abs.	Abs.	%	Abs.	%
Total revenue ¹	26.0	24.4	7%	21.6	20%
Costs	(16.1)	(17.4)	5%	(15.4)	(10%)
EBITDA w/o kununu earn-out	9.9	7.0	40%	6.2	59%
Margin w/o kununu earn-out	38%	29%	32%	29%	32%
Non-operating costs from kununu earn- out	(0.8)	(0.5)	(53%)	0.0	N.A.
EBITDA incl. kununu earn-out	9.1	6.5	39%	6.2	47%
Depreciation (incl. PPA)	(1.9)	(2.2)	12%	(2.1)	5%
Financial result	0.0	0.0	215%	0.0	(85%)
Taxes	(2.5)	(1.6)	(61%)	(1.5)	(72%)
Net result incl. kununu earn-out	4.7	2.8	68%	2.7	71%
Net result w/o kununu earn-out	5.4	3.3	66%	2.7	99%



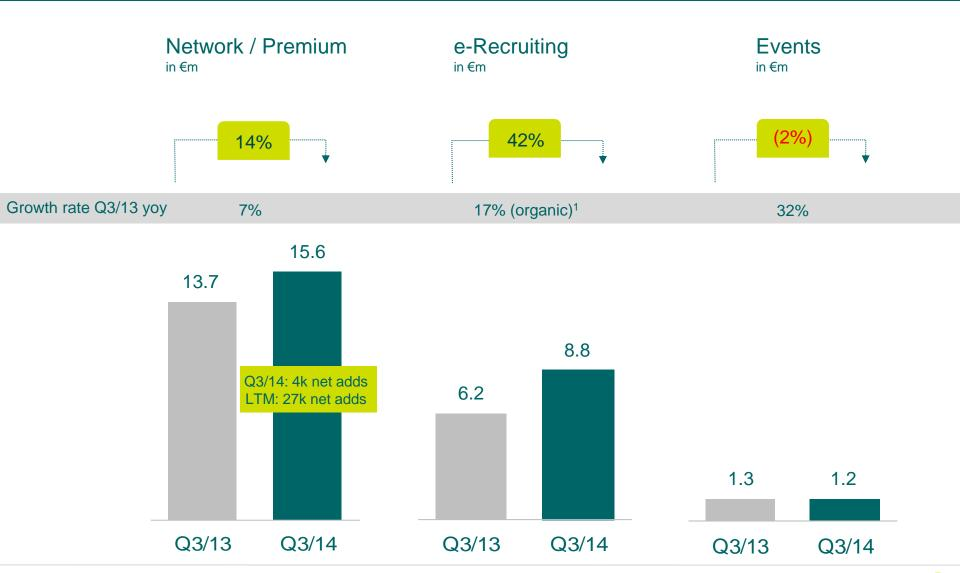
NETWORK / PREMIUM AND E-RECRUITING CONTINUE TO DRIVE XING PROFITABILITY

	Segment EBITDA	Margin
Network / Premium	€ 10.6m	68%
E-Recruiting ¹	€ 5.0m ¹ € 4.2m ²	57% ¹ 48% ²
Events	(€ 0.4m)	N.A.
Tech, Central Services & Other	(€ 5.3m)	N.A.
Total EBITDA w/o kununu earn-out	€ 9.9m	38%



¹⁾ W/o kununu earn-out

STRONG ACCELERATION OF REVENUE GROWTH RATES IN KEY SEGMENTS NETWORK/ PREMIUM & E-RECRUITING

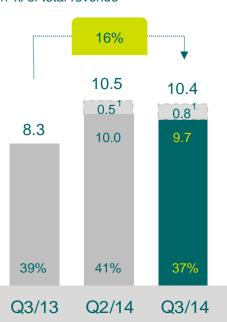




QOQ COST DEVELOPMENT IMPACTED BY BASE EFFECTS AND PHASING

Personnel

in €m in % of total revenue

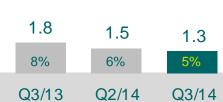


- Investment in product/technology organization & sales/marketing
- Q2/14 and Q3/14 including non-operating costs from kununu earn-out
- > +77 FTEs

Marketing

in €m in % of total revenue





- > Online display & social media adv.
- Search engine marketing (SEM)
- Offline marketing expenditure (conferences & events, print, sponsoring)


- 15 -

> Affiliate marketing

Other expenses

in €m

in % of total revenue





- External services, legal, audit & consulting
- Payment processing, server hosting
- > Rent & other costs



CONTINUOUS STRONG CASH CONVERSION

	Q3/14	Q2/14	Q3/14 vs. Q2/14	Q3/13	Q2/14 vs. Q2/13
	Abs.	Abs.	Abs.	Abs.	Abs.
EBITDA	9.1	6.5	2.6	6.2	2.9
Interest/tax & kununu earn out	(0.3)	(0.6)	0.3	(0.9)	0.6
Change net working capital	1.6	0.4	1.2	(0.9)	2.5
Operating cash flow excl. organizer cash	10.5	6.4	4.1	4.4	6.1
Investment – operating	(3.2)	(2.9)	(0.3)	(2.9)	(0.3)
Investment – acquisitions	(0.3)	(0.6)	0.3	0.0	(0.3)
Financing incl. transaction of own shares	0.0	0.0	0.0	0.4	(0.4)
Free cash flow excl. organizer cash & dividends	6.9	2.9	4.1	1.9	5.0
Regular & special dividends	0.0	(23.4)	23.4	0.0	0.0
Free cash flow excl. event organizer cash & incl. Dividends	6.9	(20.6)	27.5	1.9	5.0
Effects organizer cash	0.5	(1.0)	1.5	1.6	(1.1)
Free cash flow incl. event organizer cash & dividends	7.4	(21.6)	28.9	3.5	3.9



RECAP Q3



ACCELERATING MEMBER GROWTH REINFORCING MARKET LEADER POSITION

CONTINUING ACCELERATION OF REVENUE GROWTH DRIVEN BY PREMIUM CLUB AND E-RECRUITING

EBITDA INCL. KUNUNU-EARN-OUT: €9.1m

FY EBITDA INCL. KUNUNU-EARN-OUT EXPECTED AT €28-29M





BACKUP

XING BEST POSITIONED TO BENEFIT FROM MEGATREND "NEW WORK"...

Digitalisation

- WORK ANYWHERE & ANY TIME
- TRANSPARENCY
- NETWORKS
 DEMOCRATISE
 GOOD CONTACTS

Shortage of skilled workforce

- CHANGING POWER BALANCES
- WAR FOR TALENT
- NEED FOR PROACTIVE RECRUITING & EMPLOYER BRANDING

Change in values & Generation Y

- FLEXIBILITY, INDEPENDENCE
 & SELF-DETERMINATION
- ABOLITION OF ARTIFICIAL HIERARCHIES
- MEANINGFUL & FULFILLING
 JOB MORE IMPORTANT THAN
 A CAREER



XING offers product solutions for modern working life



XING offers transparency, choice and opportunities

"For a better working life"



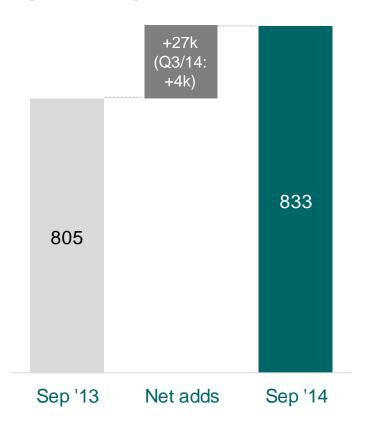
"Enable professionals to grow"



NETWORK / PREMIUM SEGMENT SHOWING ACCELERATING REVENUE GROWTH RATES: Q3/14: +14% VS. Q3/13: +7%



Paying member base D-A-CH [thousands]



Network / Premium revenues [€m]







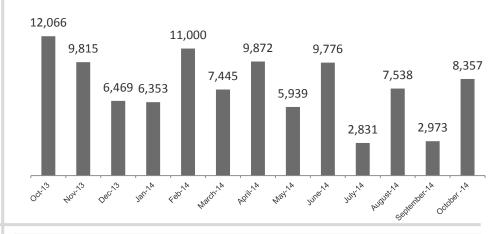
INVESTOR INFORMATION & CONTACT

XING AG IR STATS MARKET CAP: ~€470m / >€57m CASH / NO DEBT

Consensus
(Analyst estimates as of Nov 5th, 2014)

Consensus from 10 brokers as collected by XING	2014e	2015e	2016e
Total revenues	96.8	109.0	122.8
EBITDA	27.5	35.8	43.2
Margin	28%	33%	35%
Depreciation	(8.7)	(9.3)	(9.7)
EBIT	18.8	26.6	33.5
Margin	19%	24%	27%
Net income	12.8	18.0	22.5
EPS in €	2.25	3.29	4.09
DPS in €	1.18	1.07	1.74

Average trading volume per day (XETRA) & Market Cap



Analyst coverage	Berenberg Bank, Commerzbank, Close Brothers, Deutsche Bank, Goldman Sachs, Hauck & Aufhäuser, Jefferies, JP Morgan Cazenove, MM Warburg, Montega
Shares	5,592,137

TecDax ranking end of October 2014

Market Cap. 28

Turnover 31

Burda Digital GmbH (DE)	50.51%
Deutsche Asset & Wealth Mngt (DE)	5.97%
Oppenheimer (US)	5.07%
Schroders (UK)	5.05%
Union Investment (DE)	5.00%
Treasury Shares	0.22%
Rest	28.18%

Numbers based on last filing – actual shareholdings can differ



XING SHARE PRICE DEVELOPMENT SINCE IPO

as of Nov 4, 2014





INVESTOR RELATIONS CONTACT DETAILS & SOCIAL MEDIA CHANNELS



Patrick Moeller

Director Investor Relations

XING AG Dammtorstraße 30 20354 Hamburg Germany

Tel.: +49 (0)40 419 131-793 Fax.: +49 (0)40 419 131-44 (Please use this number to submit "WpHG notifications")

Email.: patrick.moeller@xing.com

IR website: https://corporate.xing.com/english/investor-relations/



